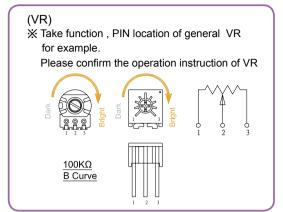
Dimming Instruction-B

Dimming Instruction-B

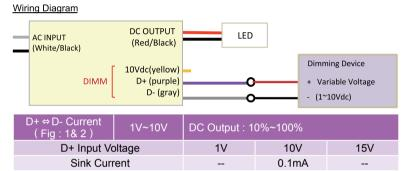
For Model: LF1048 (53W- AC TO DC), CC3512 (DC TO DC) p.s. As for the detail specifications, please refer to the data sheet of the series.

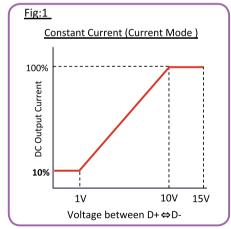
1 VR Dimming Mode X Turn right (clockwise) Wiring Wiring Diagram DC OUTPUT LED AC INPUT (Red/Black) (White/Black) 10Vdc(yellow) **VR** Dimming DIMM D+ (purple) VR:100KΩ D- (gray) 10Vdc Voltage 10V (max. 10mA) D+⇔D-Current 1V~10V DC Output: 10%~100%



② DC 1-10V Dimming Mode:

(Fig: 1&2)







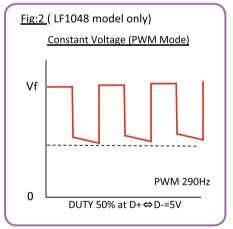


Fig: 2. Dimming waveform of Voltage mode

☐ Multiple Models by Dimming Control

• Max. 20PCS

